

Trump is Not the Problem

New York Energy Forum

March 2017

Andrew Hughes
Research Analyst
+1 415-249-7928
andrew.hughes@credit-suisse.com



BEYOND INFORMATION™ Client-Driven Solutions, Insights and Access

DISCLOSURE APPENDIX AT THE BACK OF THIS REPORT CONTAINS IMPORTANT DISCLOSURES, ANALYST CERTIFICATIONS, LEGAL ENTITY DISCLOSURE AND THE STATUS OF NON-US ANALYSTS. US Disclosure: Credit Suisse does and seeks to do business with companies covered in its research reports. As a result, investors should be aware that the Firm may have a conflict of interest that could affect the objectivity of this report. Investors should consider this report as only a single factor in making their investment decision.

Headlines from Washington stoke fears

Trump Victory Batters Solar and Wind Stocks, Bolsters Coal Shares

Washington Post, 11/9/16

Will a Trump Presidency Mean the End of America's Solar Energy Industry?

GovTech.com, 11/10/16

Trump May Be Bad News for Clean Energy

Fox Business News, 11/14/16

Trump May be Good for Oil, Trouble for Renewables

USA Today, 1/1/17

Trump's victory creates uncertainty for wind and solar power

AP, 1/22/17

Trump pumps brakes on Obama-era fuel efficiency standards

Fox, 3/15/17

For Clean Energy, a Hazy Path Ahead Under Trump

San Jose Mercury News, 2/3/17

Former Trump Aide Says Wind and Solar Research Will Be Cut

TIME, 2/24/17

Renewables missing from Trump's energy plan

Computerworld, 2/8/17

Trump's Budget Would Torpedo Obama's Investments in Climate Change and Clean Energy

The Washington Post, 3/16/17



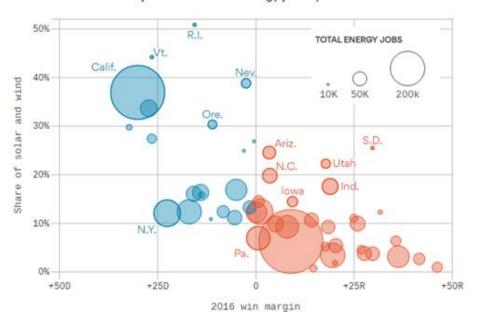
Some measure of uncertainty is appropriate

- Global climate commitments and national carbon mitigation goals face greatest headwinds
 - US appears likely to back out of Paris climate accord
 - Clean Power Plan will most likely not advance
 - EPA GHG endangerment finding remains a factor
 - Potential demand impacts 10-15+ years out
- Pathways exist to rollback renewable tax credits
 - 2015 bipartisan extension includes statutory phase-out
 - Easiest pathway to rollback is via budget reconciliation
 - Lower corporate tax rate cold shrink pool of available tax equity supply
 - Solar ITC may face bigger headwinds on Fair Market Value challenge
- Broader tax reform impacts are a mixed bag
 - Some benefits, some penalties to project returns
 - Border adjustability an important question mark
 - Some impact to cost and availability of tax credit financing
- Energy R&D funding is at risk
- **FERC** commissioner changes on tap



Political reality is less intimidating

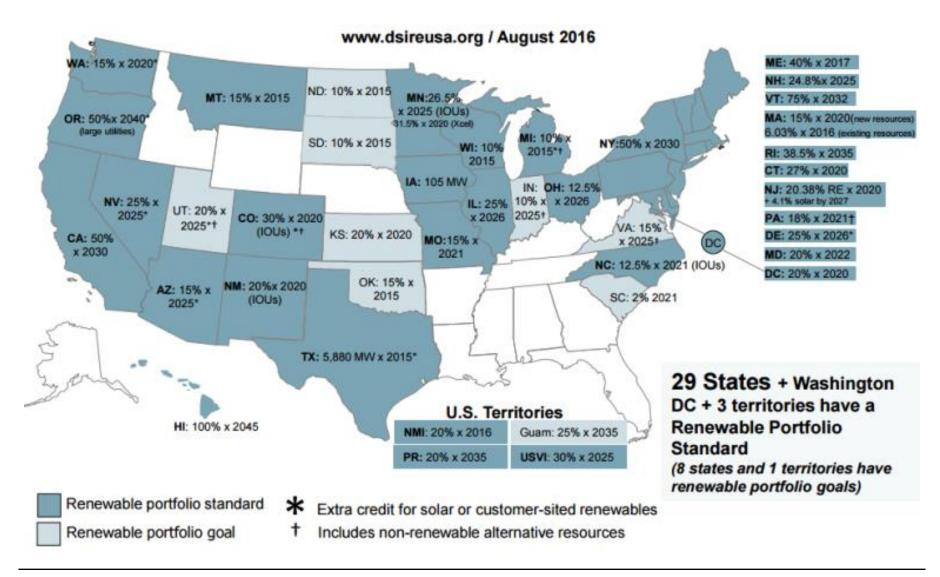
Solar and wind jobs as share of all energy jobs by 2016 election result



Trump Infra Priorities by Sector	# of projects
Highways and Bridges	11
Inland Waterways	8
Electricity and Transmission	6
Mass Transit	6
Water	4
Airports	3
Ports	3
National Initiative	2
Oil and Gas	2
Rail	2
Inland Waterways/Electricity	1
Mass Transit/Rail	1
Water/Inland Waterways	1

	2015	2016	2017	2018	2019	2020	2021	2022	2023	2024
Solar ITC, %	30%	30%	30%	30%	30%					
						26%				
							22%			
								10% ind	efinitely	

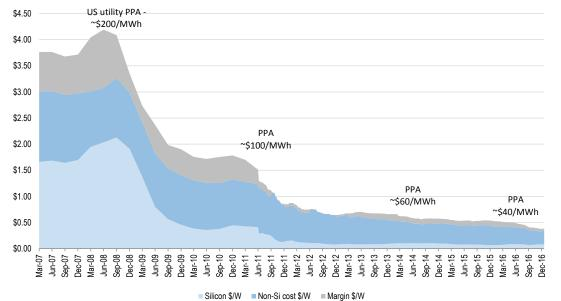
States matter more

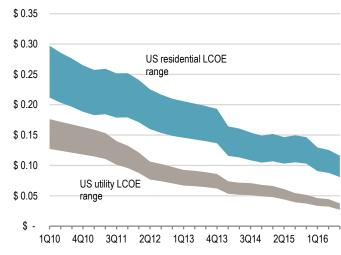




Lower input costs drive lower output costs

Solar **panel prices have declined 84% over 5 years**, largely due to collapsing margins in upstream (overbuilt supply) and a correction in polysilicon prices (supply/demand now more balanced, poly troughed near cash cost)



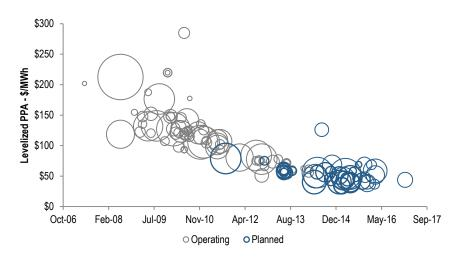


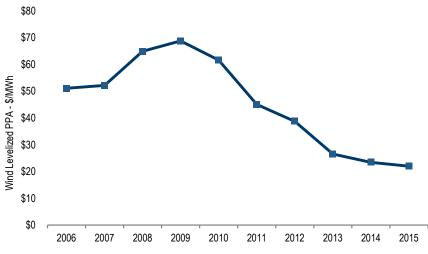
Range represents high and low sunshine areas

Note: PPA for US Utility scale project, includes 30% ITC

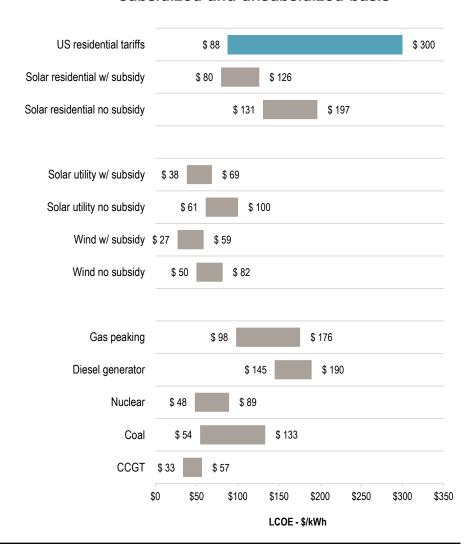
Attractive economics increasingly drive demand

Contracted prices for solar (top) and wind (bottom) power have fallen dramatically in the US





Renewable power is cost competitive on both a subsidized and unsubsidized basis

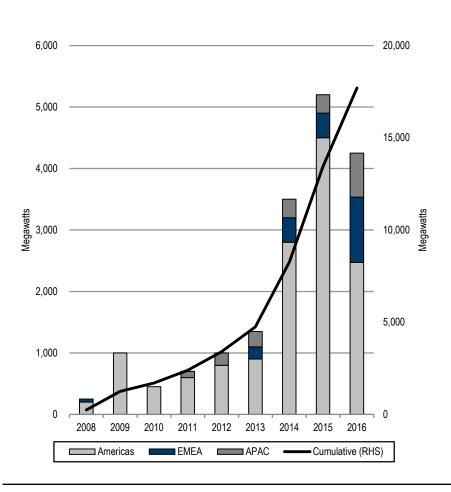


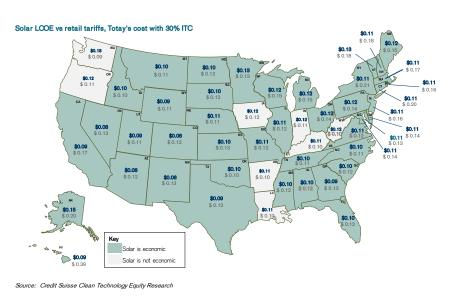


New markets have emerged in the US as a result

US corporate procurement increased at a 37% CAGR 2008-2016

Residential solar at or below retail electricity rates in 43 states





Tax reform that does not rollback tax credits is unlikely to wipe out post-tax project returns

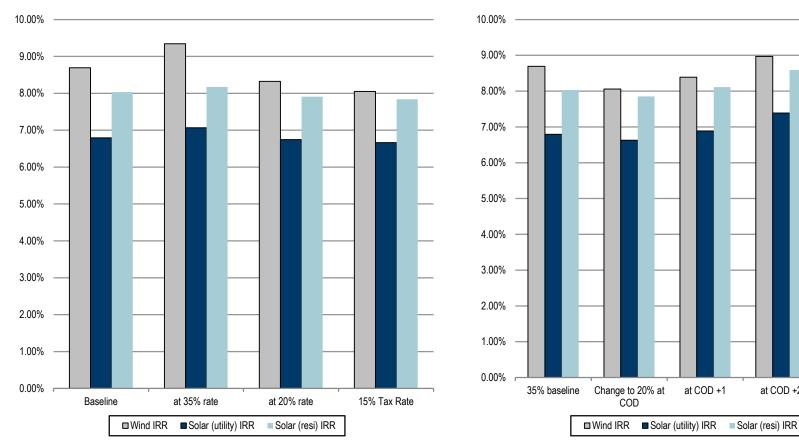
Lower Rates + "1 Year MACRS" -

Interest Deductibility



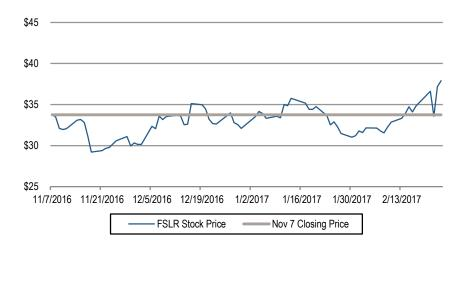
at COD +2

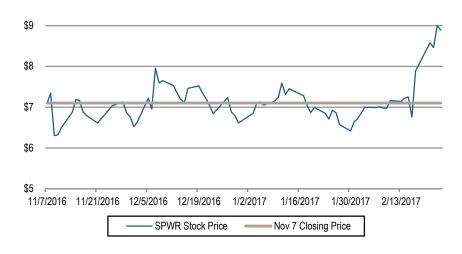
at COD +3





Stocks rebounded to reflect these realities in the weeks and months following the election (11/7/16 – 2/24/17)



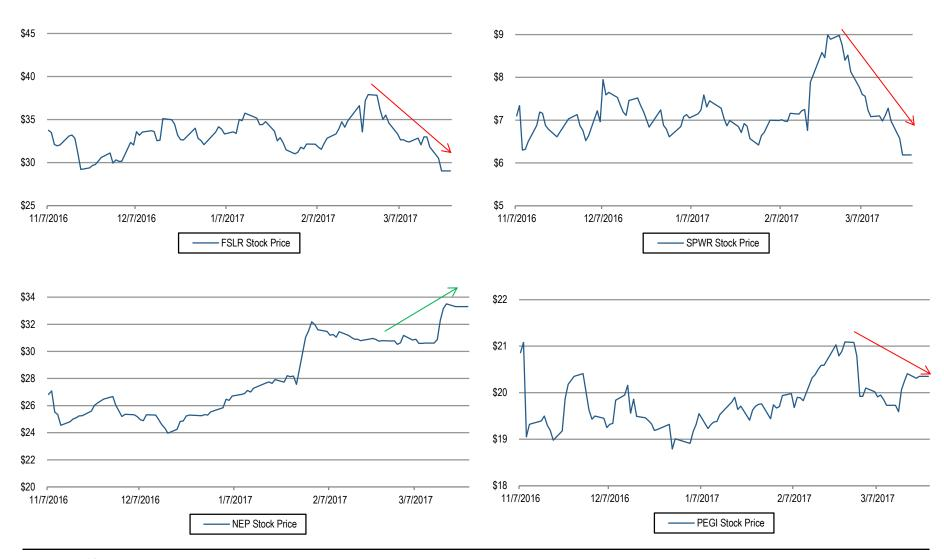








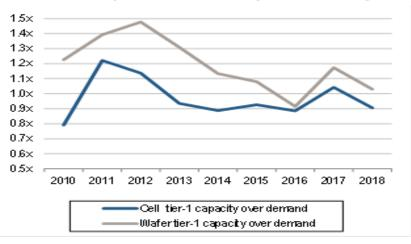
The sell-off over the past month indicates that there are alternative forces at play



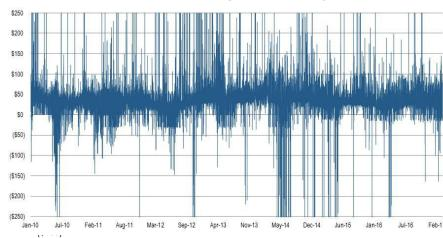


Victim of its own success

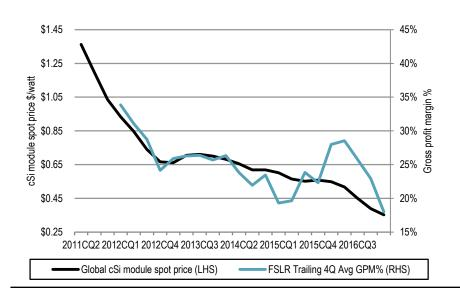
Oversupply hurts pricing and margins

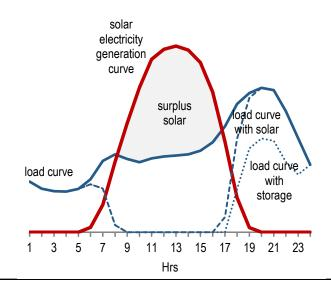


Success challenges policy makers



Jan-10 Jul-10 Feb-11Aug-11Mar-12Sep-12Apr-13Nov-13May-14Dec-14Jun-15Jan-16 Jul-16 Feb-17

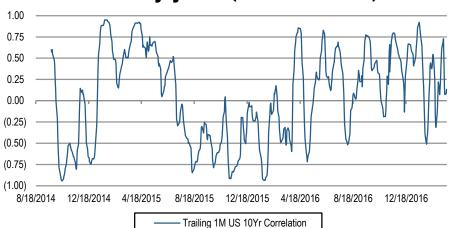


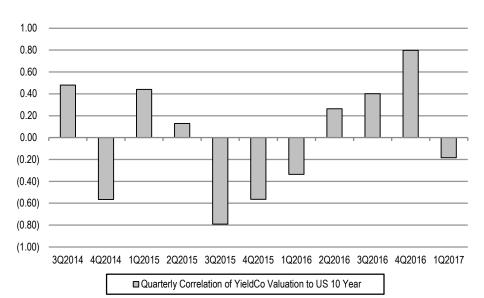




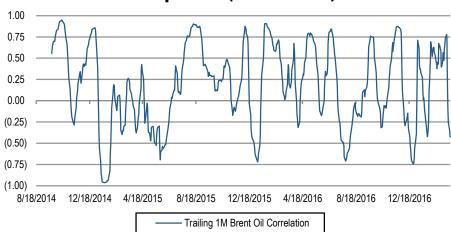
Fundamental and technical factors

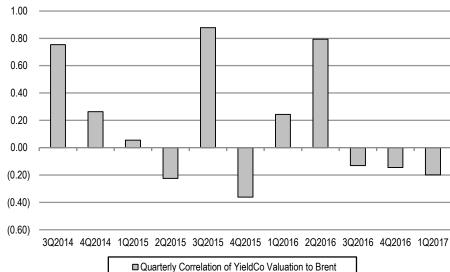
YieldCo correlations with 10 Year Treasury yield (fundamental)





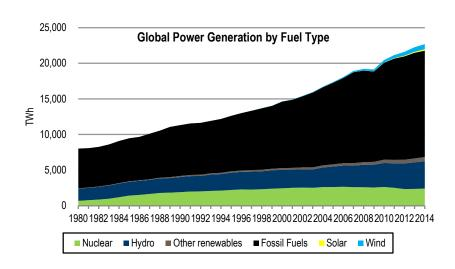
YieldCo correlation with Brent oil price (technical)



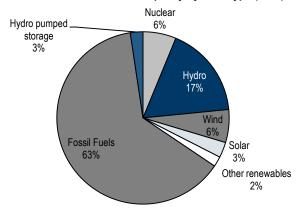


Short-term selection, long-term disruption

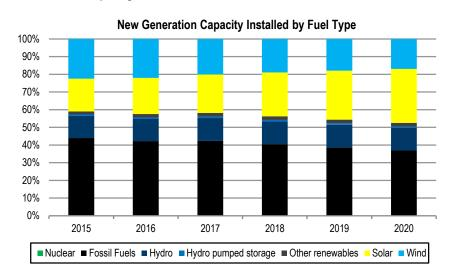
Fossil fuels dominate installed global power generation (top) and capacity (bottom) today



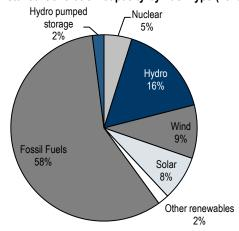
Global Installed Generation Capacity by Fuel Type (2014)



Renewables dominate new installed capacity (top) and will rapidly take share towards 2020 (bottom)



Global Installed Generation Capacity by Fuel Type (2020)





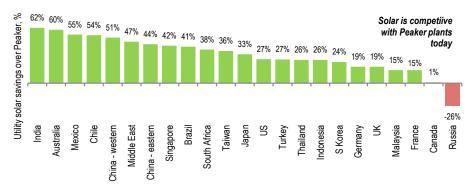


Appendix

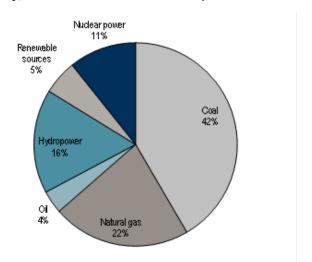
Solar vs. Others Sources of Generation

Utility Solar is at Parity with New Gas Plants in Many Markets...

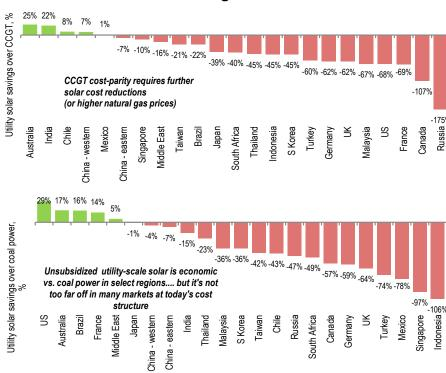
More markets are at parity today, <u>without</u> subsides, when compared to new Natural Gas peakers



Oil constitutes less than 5% of electricity generation globally, and less than 1.5% in top 32 solar markets



But parity with CCGT and coal would require further cost reductions or higher fuel costs



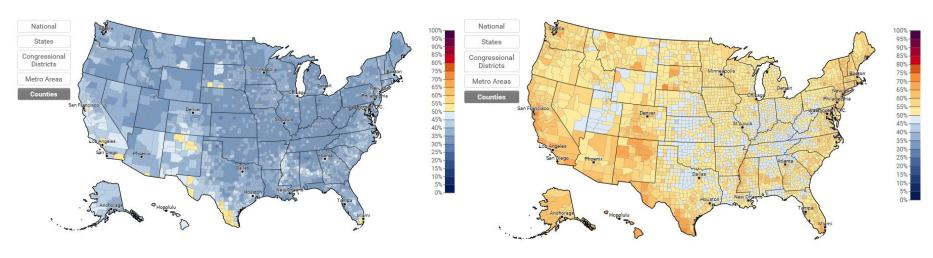
Note: **Solar assumptions:** region specific sunhours, system cost of ~ 1.50 /w for developed nations and ~ 1.4 1.2/w for emerging countries, assumes no subsidy. For fixed mount systems, assumes no trackers. **Natural gas assumptions:** capex of 1/W, natural gas delivered cost of 3/MMBtu in US, 3/M in Europe, and 3/M in Asia. Capacity factor of 85% for CCGT, and 20% for peaker. **Coal plant assumptions:** Capex of 3/M in US and 3/M in most markets. 80% utilization, and 2.5/MmBTU fuel cost. Cost of capital varies by region -5/M6% for developed markets, and 10/M12% for emerging markets.



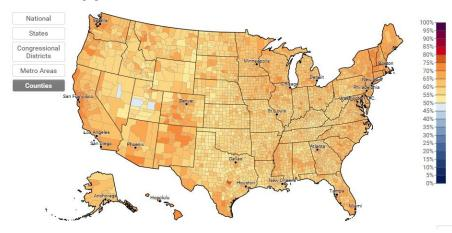
Survey says...

40% believe global warming will harm them

but 58% believe it will harm people in the US



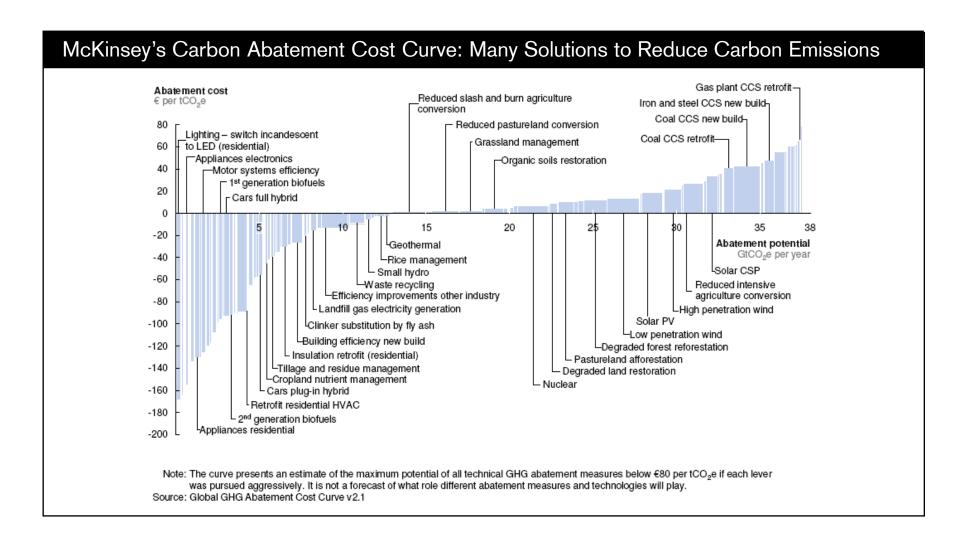
66% support a 20% national RPS





Renewables & Alternative Energy Goal

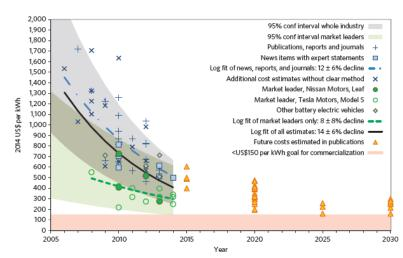
Carbon Reduction at an Economic Price





Solar + Storage Economics Not There Yet, but Close

- **Solar is not dispatchable.** This is problematic at higher levels of penetration as it cannot be depended upon during peak periods (if cloudy, etc) and traditional power plants must still be on "standby".
- Adding storage makes solar dispatchable. The combined Solar + Storage resource could be compared to traditional power generation sources....
- Costs need to fall >50% for economics to be viable in most regions, save Hawaii where an \$11/MWh solar+storage contract was awarded in Dec 2016



Battery Cost (\$/kwhr)

LCOE of Utilty-scale Solar + Storage, Unsubsidized

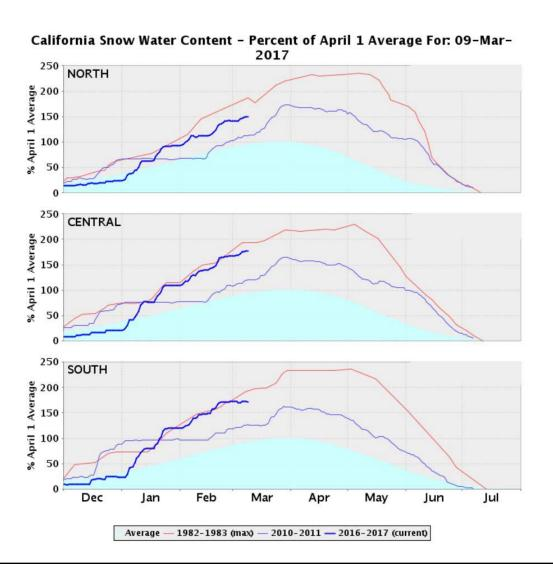
Levelized cost of Energy (\$/kwhr)						
			\$ 0.19	\$ 0.13		
	\$ 0.07	\$ 0.07				
\$ 0.04						
Natural Gas Baseload	Natural Gas Peaker	Solar Only	Solar + 4 hr Storage (current \$500/kwhr)	Solar + 4 hr Storage (target \$250/kwhr)		

		Dattery Cost (4/ KWIII)								
					Targets					Current
		\$100	\$150	\$200	\$250	\$300	\$350	\$400	\$450	\$500
	solar only	\$ 0.07	\$ 0.07	\$ 0.07	\$ 0.07	\$ 0.07	\$ 0.07	\$ 0.07	\$ 0.07	\$ 0.07
	1 hrs	\$ 0.08	\$ 0.08	\$ 0.09	\$ 0.09	\$ 0.09	\$ 0.09	\$ 0.10	\$0.10	\$ 0.10
Hours	2 hrs	\$ 0.09	\$ 0.09	\$ 0.10	\$ 0.10	\$ 0.11	\$ 0.11	\$ 0.12	\$0.13	\$ 0.13
of load	3 hrs	\$ 0.09	\$ 0.10	\$ 0.11	\$ 0.12	\$0.13	\$ 0.14	\$ 0.14	\$0.15	\$ 0.16
shaping	4 hrs	\$ 0.10	\$ 0.11	\$ 0.12	\$ 0.13	\$ 0.14	\$ 0.16	\$ 0.17	\$ 0.18	\$ 0.19
required	5 hrs	\$ 0.10	\$ 0.12	\$ 0.13	\$ 0.15	\$ 0.16	\$ 0.18	\$ 0.19	\$ 0.21	\$ 0.22
	6 hrs	\$ 0.11	\$ 0.13	\$ 0.14	\$ 0.16	\$0.18	\$ 0.20	\$ 0.22	\$ 0.23	\$ 0.25
	7 hrs	\$ 0.11	\$ 0.14	\$ 0.16	\$ 0.18	\$ 0.20	\$ 0.22	\$ 0.24	\$ 0.26	\$ 0.28
	8 hrs	\$ 0.12	\$ 0.14	\$0.17	\$ 0.19	\$ 0.22	\$ 0.24	\$ 0.26	\$ 0.29	\$ 0.31

- Levelized Cost of Electricity (LCOE) for utility-scale solar without subsidies is \$0.074/kwhr vs. traditional energy sources of \$0.04/kwhr (Natural gas power plant for baseload) or \$0.072/kwhr (peaking power plant with 25% utilization). While economic parity has been reached for solar and natural gas peaking power plants, this does not penalize solar for it's intermittency....
- Solar + 4-hours of Storage = LCOE of \$0.19/kwhr. Battery costs would need to decline to under \$100/kwhr (80% decline) to be economic vs. new power plants (or combined with further reductions in the cost of solar).



Land o' plenty, for once





Companies Mentioned (Price as of 24-Mar-2017)

8Point3 Energy Partners (CAFD.OQ, \$13.04) Azure Power Global Limited (AZRE.N, \$17.46) First Solar (FSLR.OQ, \$28.31) JA Solar Holdings (JASO.OQ, \$57.22) Jinko Solar (JKS.N, \$16.19) NextEra Energy Partners (IREP.N, \$32.58) Pattern Energy (PEGI.OQ, \$20.41) ReneSola Ltd (SOL.N, \$2.42) SunPower Corp. (SPWR.OQ, \$6.07) Sunrum (RUN.OQ, \$4.91) Vivint Solar, Inc. (VSLR.N, \$2.7)

Yingli Green Energy Holding (YGE.N, \$2.12)

Disclosure Appendix

Analyst Certification

I, Andrew Hughes, certify that (1) the views expressed in this report accurately reflect my personal views about all of the subject companies and securities and (2) no part of my compensation was, is or will be directly or indirectly related to the specific recommendations or views expressed in this report

The analyst(s) responsible for preparing this research report received Compensation that is based upon various factors including Credit Suisse's total revenues, a portion of which are generated by Credit Suisse's investment banking activities

As of December 10, 2012 Analysts' stock rating are defined as follows:

Outperform (O): The stock's total return is expected to outperform the relevant benchmark* over the next 12 months.

Neutral (N): The stock's total return is expected to be in line with the relevant benchmark* over the next 12 months.

Underperform (U): The stock's total return is expected to underperform the relevant benchmark* over the next 12 months.

Relevant benchmark by region: As of 10th December 2012, Japanese ratings are based on a stock's total return relative to the analyst's coverage universe which consists of all companies covered by the analyst within the relevant sector, with Outperforms representing the most attractive, Neutrals the less attractive, and Underperforms the least attractive investment opportunities. As of 2nd October 2012, U.S. and Canadian as well as European ratings are based on a stock's total return relative to the analyst's coverage universe which consists of all companies covered by the analyst within the relevant sector, with Outperforms representing the most attractive, Neutrals the less attractive, and Underperforms the least attractive investment opportunities. For Latin American and non-Japan Asia stocks, ratings are based on a stock's total return relative to the average total return of the relevant country or regional benchmark; prior to 2nd October 2012 U.S. and Canadian ratings' were based on (1) a stock's absolute total return potential to its current share price and (2) the relative attractiveness of a stock's total return potential within an analyst's coverage universe. For Australian and New Zealand stocks, the expected total return (ETR) calculation includes 12-month to ling dividend yield. An Outperform rating is assigned where an ETR is greater than or equal to 7.5%; Underperform where an ETR less than or equal to 5%. A Neutral may be assigned where the ETR is between -5% and 15%. The overlapping rating range allows analysts to assign a rating that puts ETR in the context of associated risks. Prior to 18 May 2015, ETR ranges for Outperform and Underperform ratings did not overlap with Neutral thresholds between 15% and 7.5%, which was in operation from 7 July 2011.

Restricted (R): In certain circumstances, Credit Suisse policy and/or applicable law and regulations preclude certain types of communications, including an investment recommendation, during the course of Credit Suisse's engagement in an investment banking transaction and in certain other circumstances.

Not Rated (NR): Credit Suisse Equity Research does not have an investment rating or view on the stock or any other securities related to the company at this time

Not Covered (NC): Credit Suisse Equity Research does not provide ongoing coverage of the company or offer an investment rating or investment view on the equity security of the company or related products.

Volatility Indicator [V]: A stock is defined as volatile if the stock price has moved up or down by 20% or more in a month in at least 8 of the past 24 months or the analyst expects significant volatility going forward.

Analysts' sector weightings are distinct from analysts' stock ratings and are based on the analyst's expectations for the fundamentals and/or valuation of the sector* relative to the group's historic fundamentals and/or valuation:

Overweight: The analyst's expectation for the sector's fundamentals and/or valuation is favorable over the next 12 months.

Market Weight: The analyst's expectation for the sector's fundamentals and/or valuation is neutral over the next 12 months.

Underweight: The analyst's expectation for the sector's fundamentals and/or valuation is cautious over the next 12 months.

*An analyst's coverage sector consists of all companies covered by the analyst within the relevant sector. An analyst may cover multiple sectors.

Credit Suisse's distribution of stock ratings (and banking clients) is:

Global Ratings Distribution

Rating	Versus universe (%)	Of which banking clients (%)
Outperform/Buy*	45%	(64% banking clients)
Neutral/Hold*	39%	(61% banking clients)
Underperform/Sell*	14%	(53% banking clients)
Restricted	2%	

*For purposes of the NYSE and FINRA ratings distribution disclosure requirements, our stock ratings of Outperform, Neutral, and Underperform most closely correspond to Buy, Hold, and Sell, respectively; however, the meanings are not the same, as our stock ratings are determined on a relative basis. (Please refer to definitions above.) An investor's decision to buy or sell a security should be based on investment objectives, current holdings, and other individual factors.

Important Global Disclosures

Credit Suisse's research reports are made available to clients through our proprietary research portal on CS PLUS. Credit Suisse research products may also be made available through third-party vendors or alternate electronic means as a convenience. Certain research products are only made available through CS PLUS. The services provided by Credit Suisse's analysts to clients may depend on a specific client's preferences regarding the frequency of the control of the c

Firm, as well as legal and regulatory constraints. To access all of Credit Suisse's research that you are entitled to receive in the most timely manner, please contact your sales representative or go to https://plus.credit-suisse.com.

Credit Suisse's policy is to update research reports as it deems appropriate, based on developments with the subject company, the sector or the market that may have a material impact on the research views or opinions stated herein.

Credit Suisse's policy is only to publish investment research that is impartial, independent, clear, fair and not misleading. For more detail please refer to Credit Suisse's Policies for Managing Conflicts of Interest in connection with Investment Research: https://www.credit-suisse.com/sites/disclaimers-biblen/managing-conflicts.html.

Credit Suisse does not provide any tax advice. Any statement herein regarding any US federal tax is not intended or written to be used, and cannot be used, by any taxpayer for the purposes of avoiding any penalties.

See the Companies Mentioned section for full company names

The subject company (FSLR.OQ, SPWR.OQ, NEP.N, PEGI.OQ, CAFD.OQ, RUN.OQ, VSLR.N, JKS.N, JASO.OQ, YGE.N, SOL.N, AZRE.N) currently is, or was during the 12-month period preceding the date of distribution of this report, a client of Credit Suisse.

Credit Suisse provided investment banking services to the subject company (SPWR.OQ, NEP.N, RUN.OQ, VSLR.N, JKS.N, YGE.N, AZRE.N) within the past 12 months.

Credit Suisse provided non-investment banking services to the subject company (NEP.N) within the past 12 months

Credit Suisse has managed or co-managed a public offering of securities for the subject company (SPWR.OQ, VSLR.N, AZRE.N) within the past 12 months

Credit Suisse has received investment banking related compensation from the subject company (SPWR.OQ, NEP.N, RUN.OQ, VSLR.N, JKS.N, YGE.N, AZRE.N) within the past 12 months

Credit Suisse expects to receive or intends to seek investment banking related compensation from the subject company (FSLR.OQ, SPWR.OQ, NEP.N, PEGI.OQ, CAFD.OQ, RUN.OQ, VSLR.N, JKS.N, JASO.OQ, YGE.N, SOL.N, AZRE.N) within the next 3 months.

Credit Suisse has received compensation for products and services other than investment banking services from the subject company (NEP.N) within the past 12 months

As of the date of this report, Credit Suisse makes a market in the following subject companies (FSLR.OQ).

Please visit https://credit-suisse.com/in/researchdisclosure for additional disclosures mandated vide Securities And Exchange Board of India (Research Analysts) Regulations, 2014

Credit Suisse may have interest in (AZRE.N)

As of the end of the preceding month, Credit Suisse beneficially own 1% or more of a class of common equity securities of (RUN.OQ).

Credit Suisse beneficially holds >0.5% long position of the total issued share capital of the subject company (RUN.OQ).

For other important disclosures concerning companies featured in this report, including price charts, please visit the website at https://rave.credit-suisse.com/disclosures or call +1 (877) 291-2683.

For date and time of production, dissemination and history of recommendation for the subject company(ies) featured in this report, disseminated within the past 12 months, please refer to the link: https://rave.credit-suisse.com/disclosures/view/report?i=291753&v=-4uexx7dn9h2j5i4u73ndbb5wy.

Important Regional Disclosures

Singapore recipients should contact Credit Suisse AG, Singapore Branch for any matters arising from this research report.

The analyst(s) involved in the preparation of this report may participate in events hosted by the subject company, including site visits. Credit Suisse does not accept or permit analysts to accept payment or reimbursement for travel expenses associated with these events.

Restrictions on certain Canadian securities are indicated by the following abbreviations: NVS--Non-Voting shares; RVS--Restricted Voting Shares; SVS--subordinate Voting Shares.

Individuals receiving this report from a Canadian investment dealer that is not affiliated with Credit Suisse should be advised that this report may not contain regulatory disclosures the non-affiliated Canadian investment dealer would be required to make if this were its own report.

For Credit Suisse Securities (Canada), Inc.'s policies and procedures regarding the dissemination of equity research, please visit https://www.creditsuisse.com/sites/disclaimers-ib/en/canada-research-policy.html.

Credit Suisse has acted as lead manager or syndicate member in a public offering of securities for the subject company (SPWR.OQ, NEP.N, RUN.OQ, VSLR.N, AZRE.N) within the past 3 years.

Principal is not guaranteed in the case of equities because equity prices are variable.

Commission is the commission rate or the amount agreed with a customer when setting up an account or at any time after that

This research report is authored by:

Important disclosures regarding companies or other issuers that are the subject of this report are available on Credit Suisse's disclosure website at https://rave.credit-suisse.com/disclosures or by calling +1 (877) 291-2683.

This report is produced by subsidiaries and affiliates of Credit Suisse operating under its Global Markets Division. For more information on our structure, please use the following link: https://www.credit-suisse.com/who-we-are This report may contain material that is not directed to, or intended for distribution to or use by, any person or entity who is a citizen or resident of or located in any locality, state, country or other jurisdiction where such distribution, publication, availability or use would be contrary to law or regulation or which would subject Credit Susse or its affiliates ("CS") to any registration or licensing requirement within such jurisdiction. All material presented in this report, unless specifically indicated otherwise, is under cooving to CS. None of the material, nor its content, nor any copy of it, may be altered in any way, transmitted to, copied or distributed to any other party, without the prior express written permission of CS. All trademarks, service marks and logos used in this report are trademarks or marks or service marks of CS or its affiliates. The information, tools and material presented in this report are provided to you for information purposes only and are not to be used or considered as an offer or the solicitation of an offer to sell or to buy or subscribe for securifies or other financial instruments. CS may not have taken any steps to ensure that the securifies referred to in this report are suitable for any particular investor. CS will not treat recipients of this report as its customers by virtue of their receiving this report. The investments and services contained or referred to in this report may not be suitable for you and it is recommended that you consult an independent investment advisor if you are in doubt about such investments or investment services. Nothing in this report constitutes investment, legal, accounting or tax advice, or a representation that any investment or strategy is suitable or appropriate to your individual circumstances, or otherwise constitutes a personal recommendation to you. CS does not advise on the tax consequences of investments and you are advised to contact an independent tax adviser. Please note in particular that the bases and levels of taxation may change. Information and opinions presented in this report have been obtained or derived from sources believed by CS to be reliable, but CS makes no representation as to their accuracy or completeness. CS accepts no liability for loss arising from the use of the material presented in this report, except that this exclusion of liability does not apply to the extent that such liability arises under specific stabules or regulations applicable to CS. This report is not to be relied upon in substitution for the exercise of independent judgment, CS may have issued, and may in the future issue, other communications that are inconsistent with, and reach different conclusions from the information presented in this report. Those communications reflect the different assumptions, views and analytical methods of the analysts who prepared them and CS is under no obligation to ensure that such other communications are brought to the attention of any recipient of this report. Some investments referred to in this report will be offered solely by a single entity and in the case of some investments solely by CS, or an associate of CS or CS may be the only market maker in such investments. Past performance should not be taken as an indication or guarantee of future performance, and no floor or warranty, express or implied, is made recognifying future performance. Information, coinions and estimates contained in this recort reflect a judgment at its original date of publication by CS and are subject to change without notice. The price, value of and income from any of the securities or financial instruments mentioned in this report can fall as well as rise. The value of securities and financial instruments is subject to exchange rate fluctuation that may have a positive or adverse effect on the price or income of such securities or financial instruments. Investors in securities such as ADR's, the values of which are influenced by currency volatility, effectively assume this risk. Structured securities are complex instruments, typically involve a high degree of risk and are intended for sale only to sophisticated investors who are capable of understanding and assuming the risks involved. The market value of any structured security may be affected by changes in economic. financial and political factors (including, but not limited to, spot and forward interest and exchange rates), time to maturity, market conditions and volatility, and the credit quality of any issuer or reference issuer. Any investor interested in purchasing a structured product should conduct their own investigation and analysis of the product and consult with their own professional advisers as to the risks involved in making such a purchase. Some investments discussed in this report may have a high level of volatility. High volatility investments may exceience sudden and large falls in their value causing losses when that investment is realised. Those losses may equal your original investment, Indeed, in the case of some investments the colential losses may exceed the amount of initial investment and, in such circumstances, you may be required to pay more money to support those losses. Income yields from investments may fluctuate and, in consequence, initial capital paid to make the investment may be used as part of that income yield. Some investments may not be readily realisable and it may be difficult to sell or realise those investments, similarly it may prove difficult for you to obtain reliable information about the value, or risks, to which such an investment is exposed. This report may provide the addresses of, or contain hyperlinks to, websites. Except to the extent to which the report refers to website material of CS, CS has not reviewed any such site and takes no responsibility for the content contained therein. Such address or hyperlink (including addresses or hyperlinks to CSs own website material) is provided solely for your convenience and information and the content of any such website does not in any way form part of this document. Accessing such website or following such link through this report or CS's website shall be at your own risk.

This report is seared and distributed in European Union (except Switzerfared); by Cred Suisse Securities (Europe) Limited. One Cated Suare. Lordon E 14 AU. England, which is authorised by the Pudented Regulation Authority and englated to the Prevaid Conduct Authority and the Pudented Regulation Authority and englated to the Prevaid Conduct Authority and the Pudented Regulation Authority and englated to the Prevaid Conduct Authority and the Pudented Regulation Authority (Resempt, Cert Suisse Securities (Ears) III Conduct Suisse AUS (Ears) & Ao its affiliates, Mexicos Baroco Ord (ed.) Suisse (Mixios), S.A. (transactions related to the sourities conducted and experiments and experiments. The Provided Previous Authority Conduction and experiments and experiments and experiments and experiments. The Provided Authority Authority Conduction and experiments and experiments and experiments. The Provided Authority Authority Conduction and experiments. Association, Theory Regulated Authority Conduction and experiments. Association and experiments are deviced and experiments and experiments. A provided by the Sociation Authority Autho

Additional Regional Disclaimers

Hong Kong, Čedt Duisse (Hong Kong) Limited ("CSHK") is loarsed and regulated by the Securities and Futures Commission of Hong Kong under the laws of Hong Kong, which differ from Australian laws. CSHML does not hold an Australian financial services forms (APSL) and is everythem the requirement bid did an APSL report of Note the Corporations Aut 2001 (the Aut) under Cases Order 07H103 published by the ASC in respect of financial services provided to Australian wholesale clients (within the meaning of section 756 of the Auf). Research on Talwareness excurities produced by Cedif Susses ACL Tapie Securities Branch that sheep reprised by a registered Service Business Person.

Australia (b the series services are offered in Australia; Cortif. Susses Securities (Europe) Limited (CSSELT) and Oroth Susses hieransizard (CST) are an advoiced by the Pruderial Regulation Auftrality and regulated by the Financial Conduct Autroly
(FCA) and the Puderial Regulation Auftrality and regulated by the Financial Conduct Autroly
(FCA) and the Puderial Regulation Australity with cell from the Australian Laws. CSSEL and GS do not held an Australian Financial Source (FSSL) and are exempt from the regularment to hold an AFSL under the
Corporations Act (Chi) 2001 (Corporations Act) under Cases Order (19/1996) published by the Australian Source and Investments Commission (ASICT) in respect of the financial services provided to Australian wholesale denies within the meaning of the Corporations Act). This metarial is not for distribution to retail denies and in disclosed evolusively at Orosit Susses professional denies and eligible counterparties as defined by the FCA, and violesale denies denies as defined and regulated by the Securities and Futures Commission of throng runder the laws of thorage, which differ from Australian laws. CSSPAL does not hold an AFSL and is exempt from the exemplement to Lici Suske Source (Institute Cases Order (19/1109) published by the ASICT in respect of the architecture of the Corporations Act, Under Suske Source (Institute Cases Order (19/1109) published by the ASICT in respect of the fraction of the Corporations Act, Under Suske Assert Members and the Corporations Act, Under Cases Order (19/1100) published by the ASICT in respect of financial services provided to Australian Notices decided within the members and the Corporations Act, Under Suske Assert Members and the Corporations Act, Under Suske Assert Members and

Malaysia: Research provided to residents of Malaysia is authorised by the Head of Research for Credit Suisse Securities (Malaysia) Sdn Bhd, to whom they should direct any queries on +603 2723 2020.

Singapore. This export has been prepared and issued for distribution in Singapore to institution is not export to institute of prepared and issued for distribution in Singapore to institution is not export to institute of prepared and institute of prepared and institute of prepared and institute in prepared and institute in prepared and institute in prepared and institute in property or institute in prepared and institute in property or institute in prepared and institute in property or institute in prepared and institute in prepare

UME: This information is being distributed by Credit Susse AG (UHC Branch), duly locinsed and regulated by the Dubai Financial Services Authority ("UHSA"). Related thrancal services or products are only made available to Professional Clief Market Counterparties, as defined by the DFSA, and are not intended for any other persons. Credit Susse AG (DFC Branch) is located on Level 9 East, The Gate Building, DFC, Dubai, United Arab Emirates.

EU: This report has been produced by subsidiaries and affliates of Credit Suisse operating under its Global Markets Division

In jurisdictions where CS in not already registered or Exerced to trade in securities, transactions will only be effected in accordance with applicable securities legislation, which will vary from jurisdiction by jurisdiction and may require that the trade be made in accordance with applicable securities from jurisdiction unless governing law permits otherwise. US customers wishing to effect a transaction should one should be so only by contacting a representative at Certification and Contaction and Contaction

Please note that the research was originally prepared and issued by CS for distribution in their market professional and institutional investor accurates reporting the value not market professional or institutional investor accurate reporting the value of their independent framerial actions or sensions of a present and issued by the reporting their investor in the investor in the investor in the investor in their investor in the investor in their investor in the i

CS may provide vertices services to US municipal entities or obligated persons: ("municipalities" in Judicing suggesting invidual transactions for tables and entering into such transactions. Any services CS provides to municipalities are not viewed as making in Section 1975 of the Doubli-Frank Vall Stotes Reform and Consumer Protection of Act. CS is providing any such services and return for information solve) on an arms length basis and root as an advisor of rollicating to reflexion of the any such services and return formation solved in a man is length basis and root as an advisor of rollicating to reflexion and the provision of the any such services, there is no discretized in the provision of the any such services and return formation of the provision of the any such services and return formation of the provision of the any such services and return formation of the return forma

Investment principal on bonds can be eroded depending on sale price or market price. In addition, there are bonds on which investment principal can be eroded due to changes in redemption amounts. Care is required when investing in such instruments.

When you purchase non-listed Japanese fixed income securities (Japanese government bonds, Japanese municipal bonds, Japanese government guaranteed bonds, Japanese corporate bonds) from CS as a seller, you will be requested to pay the purchase price only

